Illustrated Microsoft Office 365 and Excel 2016 Intermediate 1st Edition Reding Solutions Manual

Full Download: http://testbanklive.com/download/illustrated-microsoft-office-365-and-excel-2016-intermediate-1st-edition-reding

Excel 2016 Instructor's Manual

Page 1 of 9

Excel 2016 Module 2: Working with Formulas and Functions

A Guide to this Instructor's Manual:

We have designed this Instructor's Manual to supplement and enhance your teaching experience through classroom activities and a cohesive module summary.

This document is organized chronologically, using the same heading in <u>blue</u> that you see in the textbook. Under each heading you will find (in order): Lecture Notes that summarize the section, Teacher Tips, Classroom Activities, and Lab Activities. Pay special attention to teaching tips, and activities geared towards quizzing your students, enhancing their critical thinking skills, and encouraging experimentation within the software.

In addition to this Instructor's Manual, our Instructor's Resources Site also contains PowerPoint Presentations, Test Banks, and other supplements to aid in your teaching experience.

Table of Contents

Module Objectives	2
Excel 26: Create a Complex Formula	2
Excel 28: Insert a Function	3
Excel 30: Type a Function	5
Excel 32: Copy and Move Cell Entries	6
Excel 34: Understand Relative and Absolute Cell References	8
Excel 36: Copy Formulas with Relative Cell References	9
Excel 38: Copy Formulas with Absolute Cell References	11
Excel 40: Round a Value with a Function	12
End of Module Material	13

Module Objectives

Students will have mastered the material in Excel Module 2 when they can:

- Create a complex formula
- Insert a function
- Type a function
- Copy and move cell entries

- Understand relative and absolute cell references
- Copy formulas with relative cell references
- Copy formulas with absolute cell references
- Round a value with a function

Excel 26: Create a Complex Formula

LEARNING OUTCOMES

- Create a complex formula by pointing
- Use the fill handle and Auto Fill

© 2017 Cengage Learning. All rights reserved. May not be copied, scanned, or duplicated, in whole or in part, except for use as permitted in a license distributed with a certain product or service or otherwise on a password-protected website for classroom use.

LECTURE NOTES

- Define a complex formula.
- Demonstrate how to create a complex formula.
- Explain the order of precedence used by Excel to determine which operation to perform first in a complex formula.
- Discuss how you can change the order of precedence in a formula by using parentheses.

TEACHER TIP

The concept of percentages can be difficult for some students to grasp. Remind students that 20% can be expressed as 0.2 or .2, but is not the same as 20. To illustrate this, draw a circle on the board and divide it into fifths. Point out that one fifth is 20% and is what you get if you multiply 1 by 20% or .2. Draw 20 circles to show what the answer would be if 1 was multiplied by 20.

TEACHER TIP

Point out that to increase a number by a specific percent that number needs to be multiplied by the percent value, which is then added to the original number. To demonstrate this, take 100 and multiply it by 20% and then add the resulting value (20) to 100 to get 120. Note that 120 is the result when 100 is increased by 20%.

CLASSROOM ACTIVITIES

Group Activity: Explore the effect of parentheses by presenting an expression, such as 3 * 4 ^ 2 - 12 / 2 + 1, evaluating it using the order of operations (43), then adding parentheses in one or more places, such as (3 * 4) ^ 2 - 12 / (2 + 1), and reevaluating the expression (140). Note how the result changes.

2. Quick Quiz:

- 1. True or False: You can change the order of precedence in a formula by using brackets. (Answer: False)
- 2. In the formula 218-44/815*9, which operation will be performed first? (Answer: Division)

Excel 28: Insert a Function

LEARNING OUTCOMES

- Use the Insert Function button
- Select a range for use in a function
- Select a function from the AutoSum list arrow

LECTURE NOTES

- Define functions.
- Point out that you can use the Insert Function button on the formula bar to choose a function from a dialog box.
- Discuss how you can click the Sum button list arrow to enter some frequently used functions, such as AVERAGE.
- Mention that you can insert a function on its own, or as part of another formula. Point out that when using a function alone, it always begins with the formula prefix = (the equal sign).

© 2017 Cengage Learning. All rights reserved. May not be copied, scanned, or duplicated, in whole or in part, except for use as permitted in a license distributed with a certain product or service or otherwise on a password-protected website for classroom use.

- Demonstrate how to use the AVERAGE function.
- Use FIGURES 2-3 and 2-4 to point out the different parts of the Insert Function dialog box and the Function Arguments dialog box, respectively.
- Demonstrate how to use the Fill button to copy a formula to other cells.

TEACHER TIP

Remind students that the range of cells to average does not include the total in cell B12. Point out that an incorrect value would be calculated by the Average function in cell B15 if the total was included.

TEACHER TIP

While the range B15:E15 is selected, direct the students' attention to Average, Count, and Sum data on the status bar. Discuss how this feature allows users to quickly see those values without adding them to the spreadsheet.

TEACHER TIP

Using the Collapse and Expand buttons of the Insert Function dialog box can seem confusing to students who have never used this dialog box. Make sure to demonstrate how to use these buttons using a number of examples, and also explain how these buttons make it much easier to enter the arguments of a function.

CLASSROOM ACTIVITIES

- 1. Class Discussion: Ask students why some functions are available from the Sum list arrow on the Home tab and how they might use those functions.
- 2. Quick Quiz:

1.	You can use the	button on the formula bar to choose a function from a dialog box
	(Answer: Insert Function)	

2. If you use a function alone, it always begins with the sign. (Answer: equal)

LAB ACTIVITIES

- 1. As mentioned in this lesson, there are many categories of functions, including Financial, Date & Time, and Statistical. The Insert Function dialog box is useful not only for entering functions, but also for finding out more about the various functions available in Excel. Ask students to choose one of these categories and then to use the Insert Function dialog box to explore three functions within that category. Ask students to write down the names of the three functions, their descriptions, and their structures.
- 2. The AVERAGE function behaves differently depending on whether there is a blank in a cell range or a zero. Have students use Help to answer the following questions: What is the maximum number of cells that you can average? (Answer: 255). What does the AVERAGE function actually measure? (Answer: central tendency). If there is a blank in a cell within the range being averaged, is it converted to a zero? (Answer: No, it is not included in the average).

Excel 30: Type a Function

LEARNING OUTCOMES

- Select a function by typing
- Use AutoComplete to copy formulas

LECTURE NOTES

- Point out that in addition to using the Insert Function dialog box or the Sum button on the Ribbon to enter functions, you can also type the function directly into a cell and complete the arguments needed.
- Explain how the AutoComplete feature makes it easy to enter function names.
- Demonstrate how to manually enter the MAX and MIN functions.
- In FIGURE 2-6, point out the ScreenTip that appears beneath the cell to help you complete the function.

TEACHER TIP

Again, remind students to select the correct range (B4:B11) to find the maximum and minimum values.

TEACHER TIP

Point out that the parenthesis does not need to be typed. After the function range is selected, pressing the [Enter] key closes the parenthesis, enters the function, and moves the active cell down one row.

CLASSROOM ACTIVITIES

- 1. Quick Quiz:
 - 1. When manually entering a function, you always begin with a(n) _____ sign. (Answer: equal).
 - 2. True or False: When manually entering a function, you must know the exact spelling of the function. (Answer: False)
- Class Discussion: Brainstorm situations in which it would be useful to use COUNT and COUNTA functions.
- 3. Critical Thinking: Sometimes, it is just as easy to scan a list and pick out the highest value as it is to use the MAX function. Consider various numerical lists, such as a list of the ages of family members, a list of class grades, a list of stock prices, a list of the areas of states, a list of city populations, and so on. When would it make more sense to use the MAX function than simply to scan the list to determine the highest value? Why? Does the answer depend on the amount of data, the type of data, or both? Why?

Excel 32: Copy and Move Cell Entries

LEARNING OUTCOMES

- Copy a range to the Clipboard
- Paste a Clipboard entry
- Empty cell contents
- Copy cell contents

LECTURE NOTES

- Discuss the different methods for copying or moving cells and ranges (or the contents within them) from one location to another: Cut, Copy, and Paste buttons; the fill handle in the lower-right corner of the active cell; or the drag-and-drop feature.
- Define the Office Clipboard.

© 2017 Cengage Learning. All rights reserved. May not be copied, scanned, or duplicated, in whole or in part, except for use as permitted in a license distributed with a certain product or service or otherwise on a password-protected website for classroom use.

- Point out the Clipboard launcher and the Office Clipboard pane in FIGURE 2-9.
- Demonstrate how to copy the contents of a range from one location to another using the Copy and Paste buttons.
- Demonstrate how to copy cell contents using the drag-and-drop method.

TEACHER TIP

Remind students of the importance of having the correct pointer. Refer students back to TABLE 1-3.

TEACHER TIP

Explain that another way to create a formula that increases a value by a certain percentage is to multiply by the value one and the decimal equivalent of the percent. For example, in cell B21, to calculate a 30% increase over the value in cell B12 using the formula =B12*1.3 is equivalent to =B12+B12*.3 and =B12+B12*30%.

TEACHER TIP

The Cut, Copy, and Paste buttons and the drag-and-drop feature are found in many other programs in addition to Excel. Ask students if they have come across these features in other Office programs. If yes, in which programs? Do these features work exactly the same in Excel as in the other programs?

CLASSROOM ACTIVITIES

- 1. Quick Quiz:
 - 1. The ______ is a temporary storage area that holds the selections you copy or cut. (Answer: Office Clipboard or Clipboard)
 - 2. When pasting a range from the Clipboard into the worksheet, you only need to specify the cell of the range where you want to paste the selection. (Answer: upper-left)
 - True or False: The Clipboard can contain a maximum of 24 items. (Answer: True)
- 2. Class Discussion: Ask students to name the different ways you can copy cell contents. Then ask them to identify their favorite method and explain their choice.

LAB ACTIVITY

Ask students to create a new worksheet with data of their choice. Have them use the Cut button to move the contents of a range from one location to another, and ask them to note what happens to the contents of the original cells.

Excel 34: Understand Relative and Absolute Cell References

LEARNING OUTCOMES

- Identify cell referencing
- Identify when to use absolute or relative cell references

LECTURE NOTES

- Define relative cell references and absolute cell references.
- Explain when relative cell references are used. Be sure to point out that when a formula containing a
 relative cell reference is copied to a new location, the cell reference will change as it is applied to the
 new location or relative to the new location.

• Explain when absolute cell references are used. Be sure to point out that when a formula containing an absolute cell reference is copied to a new location, the cell reference does not change.

TEACHER TIP

Relative and absolute cell addressing are difficult concepts for students to grasp but it is this concept that makes electronic spreadsheets so powerful. Explain that if you have a formula in cell A3 that references cells A1 and A2, when you copy the formula in cell A3 to cell D3, your copy the addresses relative to original formula location. Cell D3 is three columns to the right so the addresses in the formula will also move three columns to the right (D1 and D2).

CLASSROOM ACTIVITIES

- 1. Class Discussion: Display FIGURE 2-13 for the class on a projection screen. Ask students to explain the different formulas used in the worksheet, including the type of cell referencing used. Use this same figure and ask them how many actual formulas were entered.
- 2. Quick Quiz:
 - 1. _____ cell references are the default in Excel. (Answer: Relative)
 - 2. Which sign do you use to create an absolute cell reference? (Answer: \$, the dollar sign)

Excel 36: Copy Formulas with Relative Cell References

LEARNING OUTCOMES

- Copy and Paste formulas with relative cell references
- Examine Auto Fill and Paste options
- Use the Fill button

LECTURE NOTES

- Discuss the advantages of copying formulas rather than retyping them.
- Mention that you can use the Copy and Paste commands or the fill handle to copy formulas.
- Demonstrate how to copy formulas with relative cell references using the Copy and Paste buttons.
- Explain the Auto Fill option.
- Demonstrate how to copy a formula using the fill handle.
- Point out the Auto Fill Options button in FIGURE 2-14 and discuss the options that it provides.
- Point out the Paste Options button in FIGURE 2-15 and discuss the options that it provides.
- Demonstrate how to use the Fill button list arrow, which is shown in FIGURE 2-16.

TEACHER TIP

By default, cell formulas use relative cell reference. This means that if the cells you are copying contain relative cell references and you want to maintain the relative referencing, then you don't need to make any changes to the cells before copying them.

CLASSROOM ACTIVITIES

- 1. Quick Quiz:
 - 1. You can drag the _____ in a cell to copy cells or to continue a series of data based on previous cells. (Answer: fill handle)

2. Critical Thinking: Excel updates relative references when formulas are copied. Can Excel ever be "too smart"? Could updating relative references when formulas are copied ever produce the wrong result? When?

LAB ACTIVITY

The fill handle can be used to complete a sequential series of numbers or labels. These series can include: the months in the year, days of the week, and sequential numbers. Allow students to form groups of 3 or 4, and then have them create sample sequences of both numbers and labels using the fill handle. Ask them to think about how this feature can improve efficiency and eliminate errors and misspellings.

Excel 38: Copy Formulas with Absolute Cell References

LEARNING OUTCOMES

- Create an absolute cell reference
- Use the fill handle to copy absolute cell references

LECTURE NOTES

- Make sure that students understand that to preserve a specific cell address when a formula is copied, you need to apply an absolute cell reference before copying the formula.
- Use FIGURE 2-17 to show the incorrect values that can result from relative referencing in copied formulas that should have absolute references.
- Demonstrate how to create absolute cell references.

TEACHER TIP

Point out that before students copy or move a formula, they should determine whether or not the formula needs any absolute cell references, and they should add the absolute references, if needed. Otherwise, they will get incorrect results, as shown in FIGURE 2-17.

TEACHER TIP

Make sure students know that they can add absolute cell reference when creating a formula by either typing the \$ in front of the column letter and row number or by typing the cell address and then immediately pressing the [F4] key. An absolute cell reference does not need to be added after the formula is created, but it can be added if necessary.

CLASSROOM ACTIVITIES

ıick	ıick Qı

- 1. When you press the _____ key, dollar signs are inserted in the cell address. (Answer: F4)
- 2. When you press the _____ key, the range finder outlines the arguments of the equation in blue and red. (Answer: F2)
- 3. True or False: To preserve a specific cell address when a formula is copied, you need to apply an absolute cell reference before copying the formula. (Answer: True)
- 2. Critical Thinking: Think about what would happen if the default in Excel was absolute cell references, rather than relative cell references. Would it be easier to create most worksheets? Why or why not?

3. Critical Thinking: In Figure 2-18, the change factor is entered as a value in cell G2 and the absolute cell address \$G\$2 is used in the What if formula. What are the advantages of using an absolute reference rather than the actual value in the What if formula?

Excel 40: Round a Value with a Function

LEARNING OUTCOMES

- Use Formula AutoComplete to insert a function
- Copy an edited formula

LECTURE NOTES

- Demonstrate how to edit a cell so that it includes the ROUND function.
- Demonstrate how to copy the edited formula into other formulas.

TEACHER TIP

Explain that without using the ROUND function sometimes Excel appears to perform incorrect calculations. Excel calculates values out to more decimal places than are normally displayed and unless the ROUND function is used, all decimal places are used in calculations, even if they are not displayed. For example, if cell B2 contains the value 1 and cell B3 contains 3 and you create the formula =B2/B3 in cell B4 and the result is displayed as 0.3333333. If in cell B5 you enter the formula =B4*3 the resulting value displayed is 1 instead of 0.9999999.

CLASSROOM ACTIVITIES

- 1. Class Discussion: Ask students to discuss some other examples in which it would be appropriate to use the ROUND function.
- 2. Quick Quiz:
 - 1. When you begin typing "RO" after the equal sign, the ______ feature displays a list of functions beginning with "RO". (Answer: AutoComplete)
 - True or False: A calculated value must have at least one number after the decimal. (Answer: False)
 - 3. are predesigned workbook files. (Answer: templates)

LAB ACTIVITY

Ask students to apply the ROUND function to all the cells in the range B14:E17 so that all the cells display exactly two digits after the decimal point. Students should print the resulting worksheet but NOT save their changes.

End of Module Material

- Concepts Reviews consist of multiple choice, matching, and screen identification questions.
- **Skills Reviews** provide additional hands-on, step-by-step reinforcement.
- Independent Challenges are case projects requiring critical thinking and application of the module skills. The Independent Challenges increase in difficulty, with the first one in each module being the easiest. Independent Challenges 2 and 3 become increasingly open-ended, requiring more independent problem solving.

- Independent Challenge 4: Explore contains practical exercises to help students with their everyday lives by focusing on important and useful essential skills, including creating photo montages for scrapbooks and photo albums, retouching and color-correcting family photos, applying layer styles and getting Help online.
- **Visual Workshops** are practical, self-graded capstone projects that require independent problem solving.

Top of Document

MODULE B

Working with Formulas and Functions

Table of Contents

Module 2: Working with Formulas and Functions	2
Concepts Review	
Skills Review	
Independent Challenge 1	
Independent Challenge 2	
Independent Challenge 3	
Independent Challenge 4: Explore	7
Visual Workshop	

Module 2: Working with Formulas and Functions

Concepts Review

Screen Labeling	Matching Items	Multiple Choice
1. Paste button	8. b	13. d
2. Copy button	9. e	14. b
3. Insert Function button	10. c	15. c
4. Paste Options button	11. d	16. b
5. Fill handle	12. a	17. c
6. Fill button		
7. AutoSum button		

Skills Review

The filename for steps 1 through 7 in this Skills Review is EX 2-Construction Supply Company Inventory.xlsx. The completed solution file is shown here.

Filename: EX 2-Construction Supply Company Inventory.xlsx

	А	В	С	D	E	F	G	Н	l l	
1	Construct	ion Supply	Company				Change	2.5		
2	Inventory	, in cases								
3		Pylons	Bricks	Tarps	Insulation	Total		What if?		
4	Storage 1	67	65	67	48	247		618		
5	Storage 2	39	53	57	62	211		528		
6	Storage 3	50	44	69	33	196		490		
7	Storage 4	33	89	56	39	217		543		
8	Storage 5	38	42	51	53	184		460		
9	Total	227	293	300	235					
10										
11	30% drop	158.9	205.1	210	164.5					
12										
13	Average	45.4	58.6	60	47	211				
14	Maximum	67	89	69	62	247				
15	Minimum	33	42	51	33	184				
16										
17		Pylons	Bricks	Tarps	Insulation	Total				
18	Storage 1									
19	Storage 2									
20	Storage 3									
21	Storage 4									
4		Sheet1	+							
Read	У									

Independent Challenges

Because students may tackle the independent challenges in different ways, it is important to stress that there is not just one correct solution. What follows are examples of a possible solution for each of the Independent Challenges.

Independent Challenge 1

Students create a spreadsheet to track monthly expenses for a local coffee shop.

Estimated completion time: 20 minutes

Filename: EX 2-Coffee Shop Expenses.xlsx

	Α	В	С	D	E	F	G	Н	- 1
1	Estimated C	offee Shop	Expenses				Projected	Increase	
2								0.17	
3		Monthly	Annually		Monthly	Annually			
4	Rent	2500	30000		2925	35100			
5	Supplies	1600	19200		1872	22464			
6	Milk	3600	43200		4212	50544			
7	Sugar	1300	15600		1521	18252			
8	Pastries	850	10200		994.5	11934			
9	Coffee	600	7200		702	8424			
10	Utilities	750	9000		877.5	10530			
11	Total	11200	134400		13104	157248			
12									
13	Sales	24500	294000		23000	276000			
14	Profit/Loss	13300	159600		9896	118752			
15									
16									
17									
18									
19									
20									
21									
4	→ Sh	eet1 (Ð						
Read	у								

Independent Challenge 2

Students use the data file EX 2-4.xlsx to track expenses for the Office Specialists Center. Make sure students' files contain the correct formulas in the Total, Average, Maximum and Minimum columns and rows.

Estimated completion time: 20 minutes

Filename: EX 2-Office Specialists Center Finances.xlsx

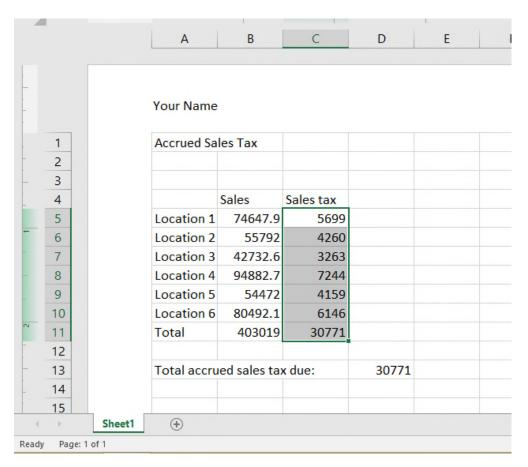
		_		_	_	_	_			
	А	В	С	D	E	F	G	Н	I	J
1	Office Spe	cialists Ce	nter							
2										
3	Operating	Expenses	for 2020							
4										
5	Expense	Quarter 1	Quarter 2	Quarter 3	Quarter 4	Total	Average	Maximum	Minimum	
6	Rent	10240	10240	10240	10240	40960	10240	10240	10240	
7	Utilities	9500	8482	7929	8596	34507	8626.75	9500	7929	
8	Payroll	24456	27922	26876	30415	109669	27417.3	30415	24456	
9	Insurance	9000	8594	8472	8523	34589	8647.25	9000	8472	
10	Education	4000	4081	7552	5006	20639	5159.75	7552	4000	
11	Inventory	15986	14115	14641	15465	60207	15051.8	15986	14115	
12	Total	73182	73434	75710	78245					
13										
14	Average	12197	12239	12618.3	13040.8					
15	Maximum	24456	27922	26876	30415					
16	Minimum	4000	4081	7552	5006					
17										
18										
19										
20										
21										
4	+	Sheet1	+							
ead	у									

Independent Challenge 3

In this independent challenge, students calculate payments for accrued sales tax to state government

Estimated completion time: 20 minutes

Filename: EX 2-Food Co-op Sales Tax Calculations.xlsx

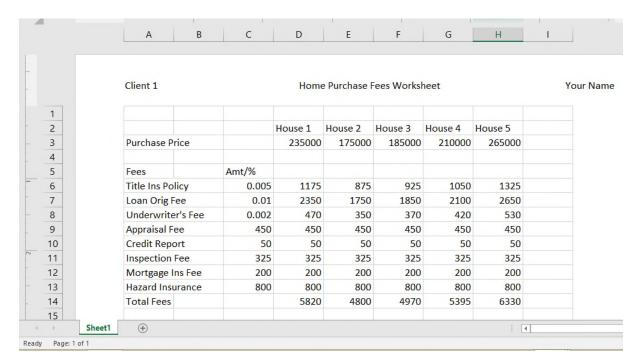


Independent Challenge 4: Explore

In this independent challenge, students create a workbook named Home Purchase Fees. Students must determine what fees are common and how it is assessed, then insert the appropriate formula or value for the fee.

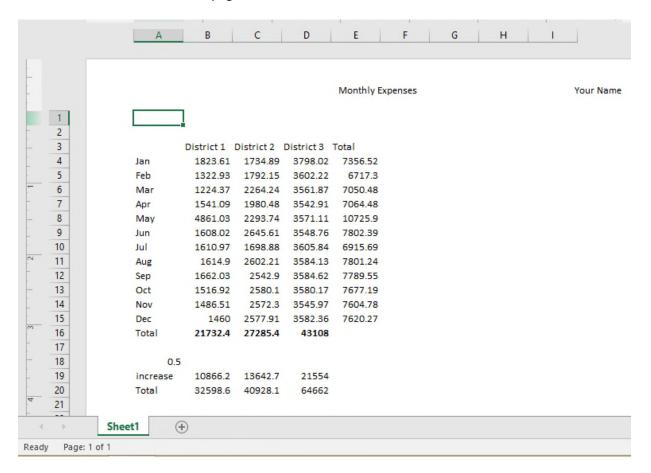
Estimated completion time: 25 minutes

Filename: EX B-Home Purchase Fees Worksheet.xlsx



Visual Workshop

You should receive the completed file EX 2-Monthly Expenses.xlsx. This worksheet should be identical to the one shown below. Check the accuracy with which each worksheet is created, and make sure students use formulas where outlined on page 50.



Name:	Class:	Date:
-------	--------	-------

- 1. OneNote will not function at all without an Internet connection.
 - a. True
 - b. False

ANSWER: False POINTS: 1
REFERENCES: PA-2

Syncing a Notebook to the Cloud

QUESTION TYPE: True / False

HAS VARIABLES: False

DATE CREATED: 4/26/2016 7:21 PM DATE MODIFIED: 4/26/2016 7:26 PM

- 2. OneNote allows users to convert handwriting to text using the Ink to Text button.
 - a. True
 - b. False

ANSWER: True POINTS: 1

REFERENCES: Converting Handwriting to Text

PA-3

QUESTION TYPE: True / False

HAS VARIABLES: False

DATE CREATED: 4/26/2016 7:26 PM DATE MODIFIED: 4/26/2016 7:27 PM

- 3. It is possible to record audio conversations with OneNote if your computer or device has a camera and/or a microphone.
 - a. True
 - b. False

ANSWER: True POINTS: 1

REFERENCES: PA-4

Recording a Lecture

QUESTION TYPE: True / False

HAS VARIABLES: False

DATE CREATED: 4/26/2016 7:27 PM DATE MODIFIED: 4/26/2016 7:29 PM

- 4. Microsoft Sway is available as an app on Office365 or at Sway.com.
 - a. True
 - b. False

ANSWER: True POINTS: 1

REFERENCES: Introduction to Sway

PA-6

Name:	Class:	Date:
-------	--------	-------

QUESTION TYPE: True / False

HAS VARIABLES: False

DATE CREATED: 4/26/2016 7:35 PM DATE MODIFIED: 4/26/2016 7:38 PM

- 5. Sway users work through a Storyline, which has tools and a work area for composing a digital story.
 - a. True
 - b. False

ANSWER: False POINTS: 1

REFERENCES: Creating a Sway Presentation

PA-6

QUESTION TYPE: True / False

HAS VARIABLES: False

DATE CREATED: 4/26/2016 7:38 PM DATE MODIFIED: 4/26/2016 7:46 PM

- 6. Sway will not resize background images, so it is necessary to purchase a separate app to do that.
 - a. True

b. False

ANSWER: False POINTS: 1

REFERENCES: Introduction to Sway

PA-6

QUESTION TYPE: True / False

HAS VARIABLES: False

DATE CREATED: 4/26/2016 7:46 PM DATE MODIFIED: 4/26/2016 7:48 PM

- 7. Office Mix is an add-in for Microsoft PowerPoint, which allows users to enhance PowerPoint presentations.
 - a. True
 - b. False

ANSWER: True POINTS: 1

REFERENCES: Introduction to Office

PA-10

QUESTION TYPE: True / False

HAS VARIABLES: False

DATE CREATED: 4/26/2016 7:48 PM DATE MODIFIED: 4/26/2016 7:49 PM

- 8. Through Office Mix, video clips, slide notes, and screen recordings can be added to PowerPoint presentations.
 - a. True

Name:	Class:	Date:
-------	--------	-------

b. False

ANSWER: True POINTS: 1

REFERENCES: Capturing Video Clips

PA-11

QUESTION TYPE: True / False

HAS VARIABLES: False

DATE CREATED: 4/26/2016 7:50 PM DATE MODIFIED: 4/26/2016 7:51 PM

- 9. Office Mix is currently capable of handling extended response quizzes, with more quiz types to be available soon.
 - a. True

b. False

ANSWER: False POINTS: 1

REFERENCES: Inserting Quizzes, Live Webpages, and Apps

PA-12

QUESTION TYPE: True / False

HAS VARIABLES: False

DATE CREATED: 4/26/2016 7:51 PM DATE MODIFIED: 4/26/2016 7:52 PM

- 10. Microsoft Edge is a Web browser that was designed as an add-in to Internet Explorer.
 - a. True

b. False

ANSWER: False POINTS: 1

REFERENCES: Introduction to Microsoft Edge

PA-14

QUESTION TYPE: True / False

HAS VARIABLES: False

DATE CREATED: 4/26/2016 7:52 PM DATE MODIFIED: 4/26/2016 7:53 PM

- 11. Cortana appears as an animated circle in the Address bar when it is turned on and you might need assistance.
 - a. True
 - b. False

ANSWER: True POINTS: 1

REFERENCES: Locating Information with Cortana

PA-14

QUESTION TYPE: True / False

HAS VARIABLES: False

Name:	Class:	Date:
Productivity App: P	roductivity Apps for School and Work	
DATE CREATED:	4/26/2016 7:54 PM	
DATE MODIFIED:	4/26/2016 7:55 PM	
a. True	will allow users to save webpages, but they cannot be written on.	
b. False		
ANSWER:	False	
POINTS:	1	
REFERENCES:	Annotating Webpages PA-15	
QUESTION TYPE:	True / False	
HAS VARIABLES:	False	
DATE CREATED:	4/26/2016 7:56 PM	
DATE MODIFIED:	4/26/2016 7:57 PM	
13. Each OneNote no	otebook is divided into sections, also called Section Tabs True	
POINTS:	1	
REFERENCES:	Introduction to OneNote 2016 PA-2	
QUESTION TYPE:	Modified True / False	
HAS VARIABLES:	False	
DATE CREATED:	4/26/2016 7:57 PM	
DATE MODIFIED:	4/26/2016 7:59 PM	
•	ough OneNote, to draw directly on the screen using drawing tools.	
ANSWER: POINTS:	True	
	Introduction to One Note 2016	
REFERENCES.	Introduction to OneNote 2016 PA-2	
QUESTION TYPE:	Modified True / False	
HAS VARIABLES:	False	
DATE CREATED:	4/26/2016 7:59 PM	
DATE MODIFIED:	4/26/2016 7:59 PM	
•	lows one type of project to be stored at a time.	
ANSWER:	False -	
POINTS:	1	
REFERENCES:	Creating a OneNote Notebook PA-2	
QUESTION TYPE:	Modified True / False	
HAS VARIABLES:	False	
DATE CREATED:	4/26/2016 8:01 PM	
DATE MODIFIED:	4/26/2016 8:03 PM	

Copyright Cengage Learning. Powered by Cognero.

Name:	Class:	Date:
Productivity App: P	roductivity Apps for School and Work	
16. A Sway site can	be shared on Microsoft-approved devices only.	_
ANSWER:	False -	
POINTS:	1	
REFERENCES:	PA-6 Introduction to Sway	
QUESTION TYPE:	Modified True / False	
HAS VARIABLES:	False	
DATE CREATED:	4/26/2016 8:03 PM	
DATE MODIFIED:	4/26/2016 8:05 PM	
17. Storyline selection ANSWER:	ons, called Frames, allow users to add content	_
POINTS:	1	
REFERENCES:	Creating a Sway Presentation PA-6	
QUESTION TYPE:	Modified True / False	
HAS VARIABLES:	False	
DATE CREATED:	4/26/2016 8:05 PM	
DATE MODIFIED:	4/26/2016 8:06 PM	
18. Users can add Fa	cebook or OneNote pictures in Sway without leaving the app	
ANSWER:	True	
POINTS:	1	
REFERENCES:	Adding Content to Build a Story PA-7	
QUESTION TYPE:	Modified True / False	
HAS VARIABLES:	False	
DATE CREATED:	4/26/2016 8:07 PM	
DATE MODIFIED:	4/26/2016 8:08 PM	
19. To use Office M	ix, an account is necessary at mix.office.com.	-
ANSWER:	True	
POINTS:	1	
REFERENCES:	Adding Office Mix to PowerPoint PA-10	
QUESTION TYPE:	Modified True / False	
HAS VARIABLES:	False	
DATE CREATED:	4/26/2016 8:08 PM	
DATE MODIFIED:	4/26/2016 8:09 PM	
20. Office Mix is an ANSWER:	integral part of PowerPointit need not be downloaded and installed False -	d

Name:	Class: Date:	
Productivity App: P	Productivity Apps for School and Work	
POINTS:	1	
REFERENCES:	PA-10 Adding Office Mix to PowerPoint	
QUESTION TYPE:	: Modified True / False	
HAS VARIABLES:	False	
DATE CREATED:	4/26/2016 8:10 PM	
DATE MODIFIED:	4/26/2016 8:11 PM	
21. Using Office Mi	ix, screen recordings can be captured and used to help enhance a presentation.	
ANSWER:	True	
POINTS:	1	
REFERENCES:	Capturing Video Clips PA-11	
QUESTION TYPE:	: Modified True / False	
HAS VARIABLES:	False	
DATE CREATED:	4/26/2016 8:12 PM	
DATE MODIFIED:	4/26/2016 8:13 PM	
22. In Microsoft Edg	ge, Reading View will not block pop-up ads or other clutter on a webpage.	
ANSWER:	False -	
POINTS:	1	
REFERENCES:	Browsing the Web with Microsoft Edge PA-14	
QUESTION TYPE:	: Modified True / False	
HAS VARIABLES:	False	
DATE CREATED:	4/26/2016 8:13 PM	
DATE MODIFIED:	4/26/2016 8:14 PM	
23. The Inking toolb writing on it	bar in Microsoft Edge allows users to write on webpages and save the webpage as well a	s the
ANSWER:	True	
POINTS:	1	
REFERENCES:	Annotating Webpages PA-15	
QUESTION TYPE:	: Modified True / False	
HAS VARIABLES:		
	4/26/2016 8:15 PM	
	4/26/2016 8:15 PM	
24. Microsoft Edge 1	runs in a partial Sandbox, which helps prevent attackers from gaining control of a comp	uter.
ANSWER:	True	
POINTS:	1	

Name:	Class:	Date
Productivity App: P	Productivity Apps for School and Work	
REFERENCES:	Annotating Webpages PA-15	
QUESTION TYPE:	: Modified True / False	
HAS VARIABLES:	False	
DATE CREATED:	4/26/2016 8:16 PM	
DATE MODIFIED:	4/26/2016 8:17 PM	
25. Microsoft OneNo	lote is a app for your academic and p	rofessional life.
a. spreadsheet		
b. notetaking		
c. database		
d. gaming		
ANSWER:	b	
POINTS:	1	
REFERENCES:	Introduction to OneNote 2016 PA-2	
QUESTION TYPE:	: Multiple Choice	
HAS VARIABLES:	False	
DATE CREATED:	4/26/2016 8:17 PM	
DATE MODIFIED:	4/26/2016 8:23 PM	
26. OneNote is divid a. spiral noteboo	ded into sections similar to that of a ok.	
b. map		
c. compass		
d. desktop		
ANSWER:	a	
POINTS:	1	
REFERENCES:	Creating a OneNote Notebook PA-2	
QUESTION TYPE:	: Multiple Choice	
HAS VARIABLES:	False	
DATE CREATED:	4/26/2016 8:56 PM	
DATE MODIFIED:	4/26/2016 8:58 PM	
27. The Microsoft O	OneNote mobile app	
a. was subcontra	racted for Microsoft by Google.	
b. runs a full ver	ersion of OneNote 2016.	
c. is a lightweigh	ght version of OneNote 2016.	
d. syncs with all	l Apple products.	

С

Syncing a Notebook to the Cloud

ANSWER:

REFERENCES:

POINTS:

Name:	Class:	Date:
-------	--------	-------

PA-2

QUESTION TYPE: Multiple Choice

HAS VARIABLES: False

DATE CREATED: 4/26/2016 8:59 PM DATE MODIFIED: 4/26/2016 9:01 PM

- 28. OneNote creates a Drawing Canvas, which is
 - a. a container for shapes and lines.
 - b. a personal assistant.
 - c. a storyline for interactive video content
 - d. .a teleprompter.

ANSWER: a POINTS: 1

REFERENCES: Syncing a Notebook to the Cloud

PA-2

QUESTION TYPE: Multiple Choice

HAS VARIABLES: False

DATE CREATED: 4/27/2016 3:07 PM DATE MODIFIED: 4/27/2016 3:14 PM

- 29. Microsoft Sway utilizes Responsive Design, which means
 - a. the software responds to hackers and other threats responsively.
 - b. what you create becomes the exclusive property of Microsoft.
 - c. your content only works with Microsoft-approved products.
 - d. your content adapts perfectly to any screen size.

ANSWER: d POINTS: 1

REFERENCES: Introduction to Sway

PA-6

QUESTION TYPE: Multiple Choice

HAS VARIABLES: False

DATE CREATED: 4/27/2016 3:14 PM DATE MODIFIED: 4/27/2016 3:16 PM

- 30. In Sway, each storyline can include
 - a. text, images, and videos.
 - b. databases, word-processor documents, and spreadsheets.
 - c. games, productivity apps, and home-office applications.
 - d. other Sways.

ANSWER: a POINTS: 1

REFERENCES: Creating a Sway presentation

PA-6

Name:		Class:	Date:
Productivity App: P	roductivity Apps for School and Wo	<u>rk</u>	
QUESTION TYPE:	Multiple Choice		
HAS VARIABLES:	False		
DATE CREATED:	4/27/2016 3:16 PM		
DATE MODIFIED:	4/27/2016 3:20 PM		
31. To add content to	Sway from search results, you		
a. purchase vary	ing data plans from Microsoft.		
b. left-click on the	ne content once.		
c. drag the conte	nt right into Sway.		
d. press ALT-F4			
ANSWER:	С		
POINTS:	1		
REFERENCES:	Adding Content to Build a Story PA-7		
QUESTION TYPE:	Multiple Choice		
HAS VARIABLES:	False		
DATE CREATED:	4/27/2016 3:20 PM		
DATE MODIFIED:	4/27/2016 3:23 PM		
•	tation through Office Mix, their devices so that others can look at	it.	
b. Presentations	cannot be shared through Office Mix.		
c. a data projecto	or is required.		
d. a link is shared	d with friends and colleagues.		
ANSWER:	d		
POINTS:	1		
REFERENCES:	Sharing an office Mix Presentation PA-12	1	
QUESTION TYPE:	Multiple Choice		
HAS VARIABLES:	False		
DATE CREATED:	4/27/2016 3:23 PM		
DATE MODIFIED:	4/27/2016 3:24 PM		
33. In Office Mix, the memorizing a present	e Slide Notes feature works as a	, to help you focus on your co	entent instead of
a. digital assistar	nt		
b. TelePrompTer	:		
c. calculator			
d. spreadsheet			
ANSWER:	а		
POINTS:	1		
REFERENCES:	Capturing Video Clips PA-11		

Name:	Class:	Date:
-------	--------	-------

QUESTION TYPE: Multiple Choice

HAS VARIABLES: False

DATE CREATED: 4/27/2016 3:25 PM DATE MODIFIED: 4/27/2016 3:26 PM

- 34. In a Screen Recording, Office Mix
 - a. often crashes any computer running it.
 - b. offers helpful suggestions to search queries.
 - c. filters out any spam that may distract a user from a presentation.
 - d. captures everything that happens in a selected part of the screen, to be added to a presentation.

ANSWER: d POINTS: 1

REFERENCES: Capturing Video Clips

PA-11

QUESTION TYPE: Multiple Choice

HAS VARIABLES: False

DATE CREATED: 4/27/2016 3:27 PM DATE MODIFIED: 4/27/2016 3:28 PM

- 35. To share an Office Mix presentation,
 - a. let a friend or colleage take a picture of it.
 - b. upload it to your personal Office Mix dashboard.
 - c. send the device via snail mail to whomever you want to present it to.
 - d. sharing Office Mix presentations is currently unavailable.

ANSWER: b
POINTS: 1

REFERENCES: Sharing an Office Mix Presentation

PA-12

QUESTION TYPE: Multiple Choice

HAS VARIABLES: False

DATE CREATED: 4/27/2016 5:25 PM DATE MODIFIED: 4/27/2016 5:25 PM

- 36. Microsoft Edge
 - a. has been discontinued in favor of an enhanced version of Internet Explorer.
 - b. is a cutting-edge word processing program.
 - c. is the default web browser for Windows 10, designed to replace Internet Explorer.
 - d. allows users to make high quality presentations to friends or colleagues.

ANSWER: c
POINTS: 1

REFERENCES: Introduction to Microsoft Edge

PA-14

QUESTION TYPE: Multiple Choice

lama.	Class	D	4
	Clas	S:D	ate:_
Productivity App: P	roductivity Apps for School and Work		
HAS VARIABLES:	False		
DATE CREATED:	4/27/2016 5:26 PM		
DATE MODIFIED:	4/27/2016 5:28 PM		
37. Consider the Hub	in Microsoft Edge as		
a. similar to using	•		
b. a complete rep	lacement for Microsoft Office.		
c. a nuisance, to	be ignored at all costs.		
d. one-stop acces	s to all the things you collect on the Web.		
ANSWER:	d		
POINTS:	1		
REFERENCES:	Browsing the Web with Microsoft Edge PA-14)	
QUESTION TYPE:	Multiple Choice		
HAS VARIABLES:	False		
DATE CREATED:	4/27/2016 5:28 PM		
DATE MODIFIED:	4/27/2016 5:29 PM		
88 When Cortana is a	on in Microsoft Edge, it acts as a(n)		
a. personal assist			
-	w on a web page with.		
•	o make quality presentations.		
•	ext, images, and videos.		
ANSWER:	a		
POINTS:	1		
REFERENCES:	Locating Information with Cortana PA-14		
QUESTION TYPE:	Multiple Choice		
HAS VARIABLES:	•		
DATE CREATED:	4/27/2016 5:30 PM		
DATE MODIFIED:	4/27/2016 5:39 PM		
89 Microsoft OneNo	te replaces physical,, and	with a searchable, digital notebo	nok
a. notebooks	,,,		, 011.
b. binders			
c. paper notes			
d. computers			
-	a, b, c		
POINTS:	1		
REFERENCES:	Introduction to OneNote 2016 PA-2		

QUESTION TYPE: Multiple Response

HAS VARIABLES: False

Name:	Class:	Date:
Productivity App: P	Productivity Apps for School and Work	
DATE CREATED:	4/27/2016 5:39 PM	
DATE MODIFIED:	4/27/2016 5:45 PM	
40. OneNote captures	s your ideas and schoolwork on any device so you can	,, and
b. share notes		
c. work with oth	ers on projects	
d. let others do y	our work for you.	
ANSWER:	a, b, c	
POINTS:	1	
REFERENCES:	Introduction to OneNote 2016 PA-2	
QUESTION TYPE:	Multiple Response	
HAS VARIABLES:	False	
DATE CREATED:	4/27/2016 5:43 PM	
DATE MODIFIED:	4/27/2016 5:44 PM	
41. Each OneNote no a. sections	otebook contains, and	
b. pages		
c. other notebool	ks	
d. complete apps		
ANSWER:	a, b, c	
POINTS:	1	
REFERENCES:	Creating a OneNote Notebook PA-2	
QUESTION TYPE:	Multiple Response	
HAS VARIABLES:	False	
DATE CREATED:	4/27/2016 5:45 PM	
DATE MODIFIED:	4/27/2016 5:45 PM	
42. Sway lets you con all that apply) a. text	mbine which of the following onto a Sway site that you ca	n share and display on any device? (select
b. images		
c. videos		
d. social media		
ANSWER:	a, b, c, d	
POINTS:	1	
REFERENCES:	Introduction to Sway PA-6	
QUESTION TYPE:	Multiple Response	
HAS VARIABLES:	False	

Name:	Class:	Date:
-------	--------	-------

DATE CREATED: 4/27/2016 5:46 PM DATE MODIFIED: 4/27/2016 5:48 PM

- 43. With Sway, you can (select all that apply)
 - a. Drag content from the search results right into the Storyline.
 - b. specify the source of the media, so you can add Facebook or OneNote pictures and videos without leaving the app.
 - c. have your computer make Sways for you automatically.
 - d. legally use copyrighted material free of charge.

ANSWER: a, b POINTS: 1

REFERENCES: Adding Content to Build a Story

PA-7

QUESTION TYPE: Multiple Response

HAS VARIABLES: False

DATE CREATED: 4/27/2016 5:48 PM DATE MODIFIED: 4/27/2016 5:50 PM

- 44. In sharing a Sway site, you can (select all that apply)
 - a. share a Sway with only yourself
 - b. post the Sway on Docs.com.
 - c. send friends a link to the Sway site
 - d. share a Sway site by way of social media, such as Facebook and Twitter.

ANSWER: a, b, c, d

POINTS: 1

REFERENCES: Sharing a Sway

PA-8

QUESTION TYPE: Multiple Response

HAS VARIABLES: False

DATE CREATED: 4/27/2016 5:50 PM DATE MODIFIED: 4/27/2016 5:52 PM

- 45. Using Office Mix, you can (select all that apply)
 - a. record yourself on video.
 - b. capture still and moving images on your desktop.
 - c. insert interactive elements such as quizzes and live webpages directly into PowerPoint slides.
 - d. post presentations to OneDrive, but only one viewer at a time can watch them.

ANSWER: a, b, c
POINTS: 1

REFERENCES: Introduction to Office Mix

PA-10

QUESTION TYPE: Multiple Response

HAS VARIABLES: False

Name:	Class:
Productivity App: P	roductivity Apps for School and Work
DATE CREATED.	4/27/2016 5:52 PM
	4/27/2016 5:54 PM
5, (1 E 10 O D 11 1 E D .	1/21/2010 0:011 10
46. Office Mix can su	apport which types of user-created quizzes? (select all that apply)
a. short answer	
b. true/false	
c. multiple choic	e
d. multiple respo	nse
ANSWER:	a, b, c, d
POINTS:	1
REFERENCES:	Inserting Quizzes, Live Webpages, and Apps PA-12
QUESTION TYPE:	Multiple Response
HAS VARIABLES:	False
DATE CREATED:	4/27/2016 5:54 PM
DATE MODIFIED:	4/27/2016 5:56 PM
47. Office Mix will ru a. PCs b. Macs c. iOS devices	on which types of operating systems/devices? (select all that apply)
d. Android device	es
ANSWER:	a, b, c, d
POINTS:	1
REFERENCES:	Sharing an Office Mix Presentation PA-12
QUESTION TYPE:	Multiple Response
HAS VARIABLES:	False
DATE CREATED:	4/27/2016 5:56 PM
DATE MODIFIED:	4/27/2016 5:58 PM
a. write on webpab. read webpages	lows users to, and (select all that apply) ages without advertisements and other distractions rmation using a virtual personal assistant
d. work seamless	ly in real time with colleagues worldwide
ANSWER:	a, b, c
POINTS:	1
REFERENCES:	Introduction to Microsoft Edge PA-14
QUESTION TYPE:	Multiple Response
HAS VARIARI ES.	Falco

DATE CREATED: 4/27/2016 5:58 PM

_Date:__

Name:	Class:	_Date:
Productivity App: P	roductivity Apps for School and Work	
DATE MODIFIED:	4/27/2016 6:00 PM	
49. When Cortana is	turned on in Microsoft Edge, it can assist users with (select all that apply)	
a. defining words	S	
b. finding the we	ather	
c. suggesting cou	ipons for shopping	
d. updating stock	market information	
ANSWER:	a, b, c, d	
POINTS:	1	
REFERENCES:	Locating Information with Cortana PA-14	
QUESTION TYPE:	Multiple Response	
HAS VARIABLES:	False	
DATE CREATED:	4/27/2016 6:00 PM	
DATE MODIFIED:	4/27/2016 6:01 PM	
a. insert typed no		
•	age with only a fingertip	
c. copy a screen	-	
	reen, but not save the page or the drawing	
ANSWER:	a, b, c	
POINTS:	1	
REFERENCES:	Annotating Webpages PA-15	
QUESTION TYPE:	Multiple Response	
HAS VARIABLES:	False	
DATE CREATED:	4/27/2016 6:05 PM	
DATE MODIFIED:	4/27/2016 6:08 PM	
51. OneNote is		
ANSWER:	A note-taking app for your academic and professional life.	
POINTS:	1	
REFERENCES:	Introduction to OneNote 2016 PA-2	
QUESTION TYPE:	Completion	
HAS VARIABLES:	False	
DATE CREATED:	4/27/2016 6:08 PM	
DATE MODIFIED:	4/27/2016 6:10 PM	
52. Links to companio	on Sways that teach you how to use OneNote can be found at	
ANSWER:	www.cengagebrain.com.	
POINTS:	1	
REFERENCES:	Creating a OneNote Notebook	

Name:		Class:	Date:
Productivity App: P	roductivity Apps for School a	and Work	
	PA-2		
QUESTION TYPE:			
HAS VARIABLES:	•		
	4/27/2016 6:10 PM		
	4/27/2016 6:11 PM		
53. Beyond simple ty	ped notes, OneNote	·	
ANSWER:	stores drawings, converts hand and records audio and video.	lwriting to searchable text	and mathematical sketches to equations,
POINTS:	1		
REFERENCES:	Taking Notes PA-3		
QUESTION TYPE:	Completion		
HAS VARIABLES:	False		
DATE CREATED:	4/27/2016 6:12 PM		
DATE MODIFIED:	4/27/2016 6:14 PM		
	tains sensitive material, you can		
ANSWER:	password-protect some or all o	of the notebook so that only	certain people can open it.
POINTS:	1		
REFERENCES:	Recording a Lecture PA-4		
QUESTION TYPE:	Completion		
HAS VARIABLES:	False		
DATE CREATED:	4/27/2016 6:14 PM		
DATE MODIFIED:	4/27/2016 6:17 PM		
55. When you draw of	n a page, OneNote creates a	·	
ANSWER:	drawing canvas, which is a co	ntainer for shapes and lines	S.
POINTS:	1		
REFERENCES:	Taking Notes PA-3		
QUESTION TYPE:	Completion		
HAS VARIABLES:	False		
DATE CREATED:	4/27/2016 6:17 PM		
DATE MODIFIED:	4/27/2016 6:18 PM		
56. OneNote saves yo	our notes		
ANSWER:	every time you make a change	in a notebook.	
POINTS:	1		
REFERENCES:	Syncing a Notebook to the PA-2	Cloud	
QUESTION TYPE:	Completion		
HAS VARIABLES:	False		

Name:	Class:	Date:
Productivity App: P	roductivity Apps for School and Work	
DATE CREATED:	4/27/2016 6:18 PM	
DATE MODIFIED:	4/27/2016 6:21 PM	
57. A Sway site orgar	nizes text, images, and video into a	
ANSWER:	responsive design, which means your content adapts perfectly to any screen	size.
POINTS:	1	
REFERENCES:	Introduction to Sway PA-6	
QUESTION TYPE:	Completion	
HAS VARIABLES:	False	
DATE CREATED:	4/27/2016 6:22 PM	
DATE MODIFIED:	4/27/2016 6:23 PM	
58. You create a Swag	y by adding text and media content into a Storyline selection, or card	
POINTS:	1	
REFERENCES:	Creating a Sway Presentation PA-6	
QUESTION TYPE:	Completion	
HAS VARIABLES:	False	
DATE CREATED:	4/27/2016 6:23 PM	
DATE MODIFIED:	4/27/2016 6:24 PM	
59. To add pictures, v ANSWER: POINTS:	rideos, or documents in a Sway, select a card in the left pane andselect the Insert Content button.	
REFERENCES:	Creating a Sway Presentation PA-6	
QUESTION TYPE:	Completion	
HAS VARIABLES:	False	
DATE CREATED:	4/27/2016 6:24 PM	
DATE MODIFIED:	4/27/2016 6:25 PM	
60. In Sway, use the I	Design button to display tools including	
ANSWER:	color palettes, font choices, animation emphasis effects, and style templates.	
POINTS:	1	
REFERENCES:	Designing a Sway PA-8	
QUESTION TYPE:	Completion	
HAS VARIABLES:	False	
DATE CREATED:	4/27/2016 6:26 PM	
DATE MODIFIED:	4/27/2016 6:27 PM	
61. Use the b	utton to display your finished Sway presentation as a website.	

Name:	Class:	Date:
	roductivity Apps for School and Work	
ANSWER:	Play	
POINTS:	1	
REFERENCES:	Publishing a Sway PA-8	
QUESTION TYPE:	Completion	
HAS VARIABLES:	False	
DATE CREATED:	4/27/2016 6:27 PM	
DATE MODIFIED:	4/27/2016 6:28 PM	
52. As the author, you	u can edit a published Sway site by clicking the	
ANSWER:	Edit button	
POINTS:	1	
REFERENCES:	Publishing a Sway PA-8	
QUESTION TYPE:	Completion	
HAS VARIABLES:	False	
DATE CREATED:	4/27/2016 6:28 PM	
DATE MODIFIED:	4/27/2016 6:30 PM	
63. Office Mix is a _		
ANSWER:	free PowerPoint add-in from Microsoft that adds features to PowerPoint.	
POINTS:	1	
REFERENCES:	Introduction to Office Mix PA-10	
QUESTION TYPE:	Completion	
HAS VARIABLES:	False	
DATE CREATED:	4/27/2016 6:30 PM	
DATE MODIFIED:	4/27/2016 6:31 PM	
• •	finished presentation to OneDrive, Office Mix	
ANSWER:	provides a link you can share with friends and colleagues.	
POINTS:	1	
REFERENCES:	Introduction to Office Mix PA-10	
QUESTION TYPE:	Completion	
HAS VARIABLES:	False	
DATE CREATED:	4/27/2016 6:31 PM	
DATE MODIFIED:	4/27/2016 6:33 PM	
55. In Office Mix, a c	elip is	
ANSWER:	a short segment of audio, such as music, or video.	
POINTS:	1	
REFERENCES:	Capturing Video Clips PA-11	

Name:	Class: Date:			
Productivity App: Productivity Apps for School and Work				
QUESTION TYPE:	Completion			
HAS VARIABLES:	False			
DATE CREATED:	4/27/2016 6:33 PM			
DATE MODIFIED:	4/27/2016 6:34 PM			
66. Office Mix creates video clips in two ways:				
ANSWER:	by recording live action on a webcam and by capturing screen images and movements.			
POINTS:	1			
REFERENCES:	Capturing Video Clips PA-11			
QUESTION TYPE:	Completion			
HAS VARIABLES:	False			
DATE CREATED:	4/27/2016 6:34 PM			
DATE MODIFIED:	4/27/2016 6:36 PM			
67. To enhance and a ANSWER:	ssess audience understanding, make your slides interactive by using Office Mix toadd quizzes, live webpages, and apps.	_•		
POINTS:	1			
REFERENCES:	Inserting Quizzes, Live Webpages, and Apps PA-12			
QUESTION TYPE:	Completion			
HAS VARIABLES:	False			
DATE CREATED:	4/27/2016 6:38 PM			
DATE MODIFIED:	4/27/2016 6:40 PM			
68. When you comple	ete your work with Office Mix,			
ANSWER:	upload the presentation to your personal Office Mix dashboard.			
POINTS:	1			
REFERENCES:	Sharing an Office Mix Presentation PA-12			
QUESTION TYPE:	Completion			
HAS VARIABLES:	False			
DATE CREATED:	4/27/2016 6:40 PM			
DATE MODIFIED:	4/27/2016 6:41 PM			
69. Microsoft Edge is				
ANSWER:	the name of the new Web browser built into Windows 10.			
POINTS:	1			
REFERENCES:	Introduction to Microsoft Edge PA-14			
QUESTION TYPE:	Completion			
HAS VARIABLES:	False			
DATE CREATED:	4/27/2016 6:41 PM			
DATE MODIFIED:	4/27/2016 6:43 PM			

Name:	Class:Date:_	
Productivity App: P	Productivity Apps for School and Work	
70 Microsoft Edge al	allows you to	
ANSWER:	search the Web faster, take Web notes, read webpages without distractions, and get assistance from Cortana.	instant
POINTS:	1	
REFERENCES:	Introduction to Microsoft Edge PA-14	
QUESTION TYPE:	: Completion	
HAS VARIABLES:	False	
DATE CREATED:	4/27/2016 6:43 PM	
DATE MODIFIED:	4/27/2016 6:44 PM	
	ed adopting Internet Explorer more than 20 years ago simply to view webpages. Today purpose:	y, Microsoft
ANSWER:	to promote interaction with the web and share its contents with colleagues.	
POINTS:	1	
REFERENCES:	Locating Information with Cortana PA-14	
QUESTION TYPE:	: Completion	
HAS VARIABLES:	False	
DATE CREATED:	4/27/2016 6:44 PM	
DATE MODIFIED:	4/27/2016 6:46 PM	
72. In Microsoft Edge	ge, you can switch to Reading View, which	
ANSWER:	is available for most news and research sites, to eliminate distracting advertisement	s.
POINTS:	1	
REFERENCES:	Browsing the Web with Microsoft Edge PA-14	
QUESTION TYPE:	: Completion	
HAS VARIABLES:	False	
DATE CREATED:	4/27/2016 6:46 PM	
DATE MODIFIED:	4/27/2016 6:47 PM	
	b in Microsoft Edge as	
ANSWER:	providing one-stop access to all the things you collect on the web.	
POINTS:	1	
REFERENCES:	Browsing the Web with Microsoft Edge PA-14	
QUESTION TYPE:	: Completion	
HAS VARIABLES:	False	
DATE CREATED:	4/27/2016 6:47 PM	
DATE MODIFIED:	4/27/2016 6:48 PM	
	impressive Microsoft Edge features are the Web Note tools,	
ANSWER:	which you use to write on a webpage or to highlight text.	_

Name:	Class:		
Productivity App: Productivity Apps for School and Work			
POINTS:	1		
REFERENCES:	Annotating Webpages PA-15		
QUESTION TYPE:	Completion		
HAS VARIABLES:	False		
DATE CREATED:	4/27/2016 6:49 PM		
DATE MODIFIED:	4/27/2016 6:50 PM		
75. You can share ink ANSWER:	ted pages with others using Microsoft Edge by using the Share Web Note button.		
POINTS:	1		
REFERENCES:	Annotating Webpages PA-15		
QUESTION TYPE:	Completion		
HAS VARIABLES:	False		

DATE CREATED: 4/27/2016 6:50 PM DATE MODIFIED: 4/27/2016 6:52 PM

Date:

Professor: Notes:

Solution Filename: EX 2-Coffee Shop Expenses.xlsx

Description	Pts	Your Score
EX 2-Coffee Shop Expenses is stored to data file location	2	
Student expense data is added to B4:B10	3	
A formula is added to C4 and filled to C5:C10	3	
The label in A15 is moved to A14	3	
Formulas in B11, C11, C13 and B14 are created as instructed	3	
B14 is filled to C14	3	
B3:C3 labels are copied to E3:F3	3	
Projected Increase is added to G1 and .2 is added to H2	3	
Formulas are added to E4 and F4 and are copied into E5:F10	3	
Formula is added to E11 and copied to F11	3	
B13:C13 are copied to E13:F13	3	
Formulas are added to E14 and F14	3	
The projected increase is changed to .17 and compared to Figure 2-24	3	
Student name is added to a cell	3	
TOTAL POSSIBLE POINTS:	41	0

YOUR SCORE:	

Grading Rubric Module 2: Working with Formulas and Functions Skills Review

Professor: Notes:

Solution Filename: EX 2-Construction Supply Company Inventory.xlsx

Description	Pts	Your Score
EX 2-Construction Supply Company Inventory is stored to data file location	2	
The SUM function is added to B9 and copied to C9:E9	3	
The complex formula =B9-B9*0.3 is added to B11 and copied to C11:E11	3	
Functions are added to B13:B15 as instructed	3	
AVERAGE, MAXIMU< and MINIMUM functions are added to C13:C15 as	3	
instructed		
Column and row headings are copied and pasted to cells B17 and A18 as	3	
instructed		
Descriptions are added explaining relative and absolute cell references	3	
Total is calculated in F4 and is filled to F5:F8	3	
The range C13:C15 is filled to D13:F15	3	
A formula is added to H4 and is filled to H5:H8	3	
Student name is added to A25 and the results are compared to Figure 2-23	3	
TOTAL POSSIBLE POINTS:	32	0

YOUR SCORE	

Professor: Notes:

Solution Filename: EX 2-Food Co-op Sales Tax Calculations.xlsx

Description	Pts	Your Score
EX 2-Food Co-op Sales Tax Calculations is stored to data file location	2	
Sales data for all stores is added to the worksheet, similar to Figure 2-26	3	
Student local rate is used to calculate sales tax	3	
Formulas are created to calculate tax owed for each store	3	
Formula to total all sales tax is created	3	
All decimal places are eliminated for sales tax and total due, using the ROUND function	3	
Student name is added to header	3	
TOTAL POSSIBLE POINTS:	20	0

Professor: Notes:

Solution Filename: EX 2-Home Purchase Fees Worksheet.xlsx

Description	Pts	Your Score
EX 2-Home Purchase Fees Worksheet is stored to data file location	2	
Labels and data for five homes are added to the worksheet	3	
Labels for the Fees, Amount or Rate columns are added	3	
Formulas to calculate the fee are added to each column	3	
Formulas to add the total fee to the purchase price are added, similar to Figure 2-27	3	
A title and student name are added to the header	3	
TOTAL POSSIBLE POINTS:	17	0

Grading Rubric Module 2: Working with Formulas and Functions Visual Workshop

Professor: Notes:

Solution Filename: EX 2-Monthly Expenses.xlsx

Description	Pts	Your Score
EX 2-Monthly Expenses is stored to data file location	2	
The worksheet shown in Figure 2-28 is created, with formulas in the cells specified in the figure.	10	
The student name and title are added to the header	3	
TOTAL POSSIBLE POINTS:	15	0

YOUR SCORE:	

Professor: Notes:

Solution Filename: EX 2-Office Specialists Center Finances.xlsx

Description	Pts	Your Score
EX 2-Office Specialists Center Finances is stored to data file location	2	
A formula is added in the Quarter 1 column as instructed and is copied to the Total row	3	
The SUM function is used to create formulas in the Total column	3	
Formulas are created for each expense and quarter	3	
Worksheet is compared to Figure 2-25	3	
Student name is added to A25	3	
TOTAL POSSIBLE POINTS:	17	0

YOUR SCORE:	
--------------------	--

Grading Rubric – Excel 2016 Module 2: Working with Formulas and Functions Chapter Lesson

Class:
Professor:
Notes:

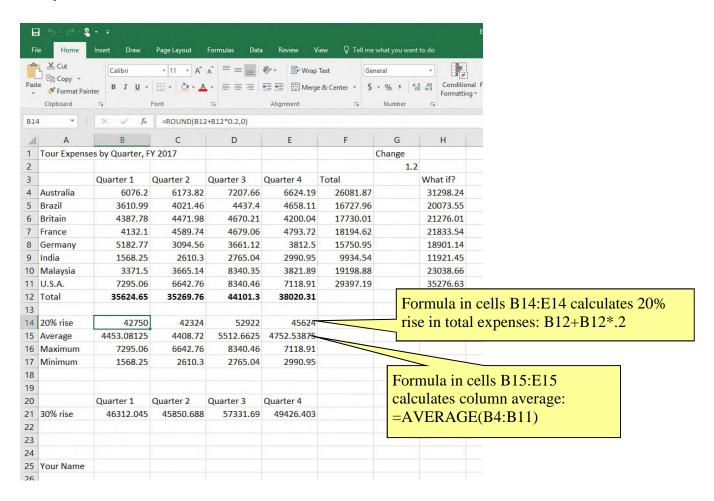
Solution Filename: EX 2-R2G Tour Expense Analysis.xlsx

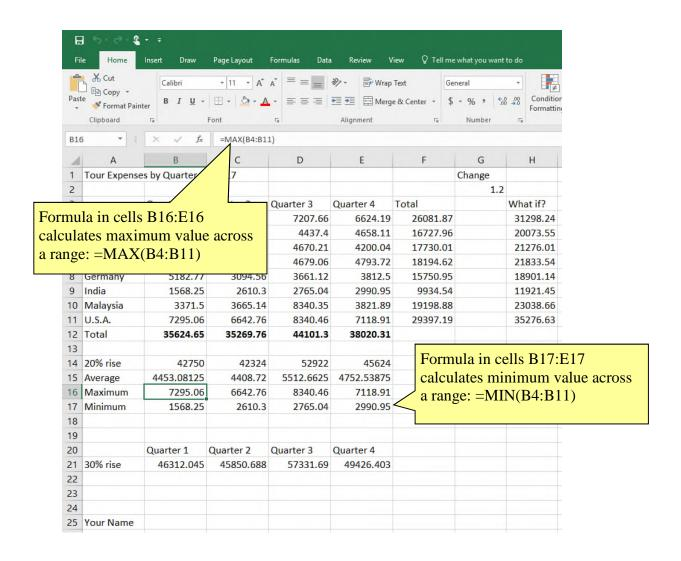
Description	Pts	Your
E 1 1 D14 E14 1 1 2000 1 1 4 4 1	_	Score
Formulas in cells B14:E14 calculates 20% rise in total expenses:	4	
B12+B12*.2		
Formulas in cells B15:E15 calculates column average:	4	
=AVERAGE(B4:B11)		
Formulas in cells B16:E16 calculates maximum value across a range:	3	
=MAX(B4:B11)		
Formulas in cells B17:E17 calculates minimum value across a range:	3	
=MIN(B4:B11)		
Formulas in cells B21:E21 calculates 30% rise in total: =B12*1.3	3	
Formulas in cells F4:F11 calculates total expenses for each tour country:	3	
=SUM(B4:E4)		
Formulas in cells H4:H12 calculates how various percentage increases might	3	
affect total expenses: =F4*\$G\$2		
Rounding function applied to cells B14:E14	3	
Cell A25 contains student name	2	
TOTAL POSSIBLE POINTS:	28	0

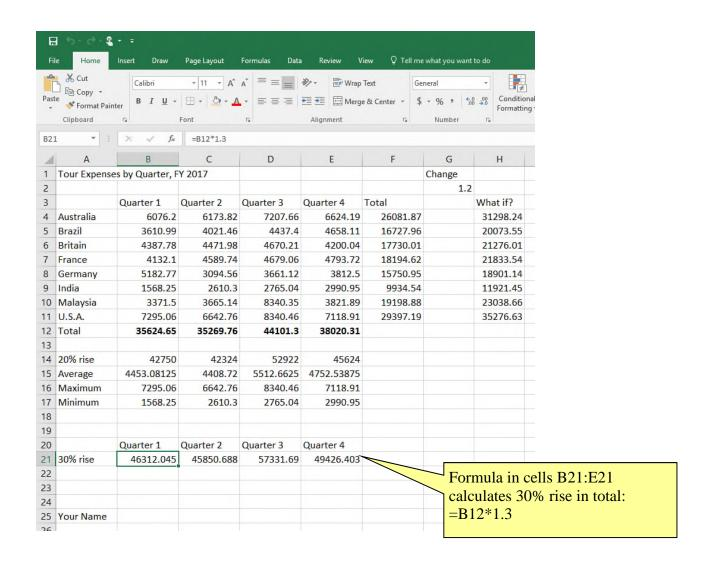
YOUR	SCORE:	

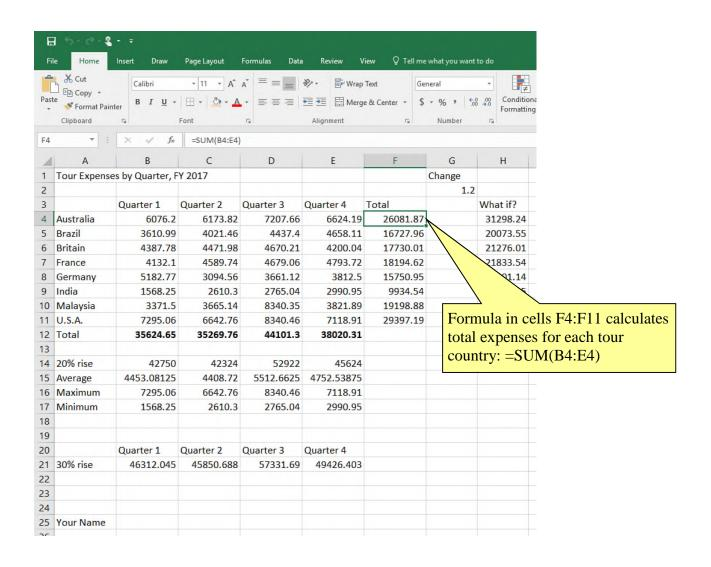
Excel Module 2: Working with Formulas and Functions Annotated Solutions

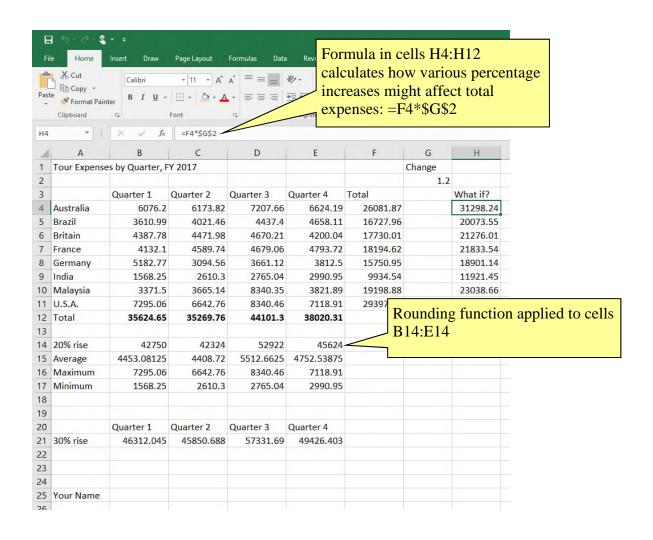
Chapter Lesson





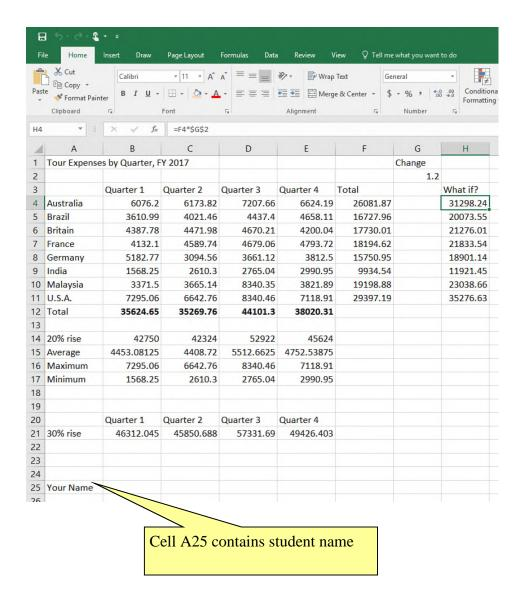






Illustrated Microsoft Office 365 and Excel 2016 Intermediate 1st Edition Reding Solutions Manual

Full Download: http://testbanklive.com/download/illustrated-microsoft-office-365-and-excel-2016-intermediate-1st-edition-reding



Excel Module 2: Working with Formulas and Functions (page 6 of 6)